Financial Statements & Required Supplementary Information With Independent Auditors' Report

> For the Year Ended June 30, 2022

For the Fiscal Year Ended June 30, 2022 Table of Contents

<u>Page</u>
Independent Auditors' Report
Management's Discussion and Analysis
Basic Financial Statements:
Government-wide Financial Statements: Statement of Net Position
Fund Financial Statements:  Balance Sheet
Notes to Financial Statements
REQUIRED SUPPLEMENTARY INFORMATION
Budgetary Comparison Schedule
OTHER INDEPENDENT AUDITORS' REPORTS
Independent Auditors' Report on Internal Control over Financial Reporting and on Compliance and Other Matters Based on an Audit of Financial Statements Performed in Accordance with Government Auditing Standards
FINDINGS AND RECOMMENDATIONS
Schedule of Audit Findings and Recommendations



A: PO Box 891724 | Temecula, CA 92589 E: kevin@breinakcpa.com

#### INDEPENDENT AUDITORS' REPORT

To the Board of Trustees Barstow Cemetery District

#### **Opinion**

We have audited the accompanying financial statements of the governmental activities and each major fund of the Barstow Cemetery District (District) as of and for the fiscal year ended June 30, 2022, and the related notes to the financial statements, which collectively comprise the District's basic financial statements as listed in the table of contents.

In our opinion, the financial statements referred to above present fairly, in all material respects, the respective financial position of the governmental activities and each major fund of the District as of June 30, 2022, and the respective changes in financial position thereof for the fiscal year then ended in accordance with accounting principles generally accepted in the United States of America.

#### **Basis for Opinion**

We conducted our audit in accordance with auditing standards generally accepted in the United States of America and the standards applicable to financial audits contained in *Government Auditing Standards*, issued by the Comptroller General of the United States. Our responsibilities under those standards are further described in the Auditor's Responsibilities for the Audit of the Financial Statements section of our report. We are required to be independent of the District and to meet our other ethical responsibilities in accordance with the relevant ethical requirements relating to our audit. We believe that the audit evidence we have obtained is sufficient and appropriate to provide a basis for our audit opinion.

#### **Responsibilities of Management for the Financial Statements**

Management is responsible for the preparation and fair presentation of these financial statements in accordance with accounting principles generally accepted in the United States of America; this includes the design, implementation, and maintenance of internal control relevant to the preparation and fair presentation of financial statements that are free from material misstatement, whether due to fraud or error.

In preparing the financial statements, management is required to evaluate whether there are conditions or events, considered in the aggregate, that raise substantial doubt about the District's ability to continue as a going concern for twelve months beyond the financial statement date, including any currently known information that may raise substantial doubt shortly thereafter.

#### Auditor's Responsibilities for the Audit of the Financial Statements

Our objectives are to obtain reasonable assurance about whether the financial statements as a whole are free from material misstatement, whether due to fraud or error, and to issue an auditor's report that includes our opinion. Reasonable assurance is a high level of assurance but is not absolute assurance and therefore is not a guarantee that an audit conducted in accordance with generally accepted auditing standards and *Government Auditing Standards* will always detect a material misstatement when it exists. The risk of not detecting a material misstatement resulting from fraud is higher than for one resulting from error, as fraud may involve collusion, forgery, intentional omissions, misrepresentations, or the override of internal control. Misstatements are considered material if there is a substantial likelihood that, individually or in the aggregate, they would influence the judgment made by a reasonable user based on the financial statements.

In performing an audit in accordance with generally accepted auditing standards and *Government Auditing* Standards, we:

- Exercise professional judgment and maintain professional skepticism throughout the audit.
- Identify and assess the risks of material misstatement of the financial statements, whether due to
  fraud or error, and design and perform audit procedures responsive to those risks. Such procedures
  include examining, on a test basis, evidence regarding the amounts and disclosures in the financial
  statements.
- Obtain an understanding of internal control relevant to the audit in order to design audit procedures
  that are appropriate in the circumstances, but not for the purpose of expressing an opinion on the
  effectiveness of the District's internal control. Accordingly, no such opinion is expressed.
- Evaluate the appropriateness of accounting policies used and the reasonableness of significant accounting estimates made by management, as well as evaluate the overall presentation of the financial statements.
- Conclude whether, in our judgment, there are conditions or events, considered in the aggregate, that raise substantial doubt about the District's ability to continue as a going concern for a reasonable period of time.

We are required to communicate with those charged with governance regarding, among other matters, the planned scope and timing of the audit, significant audit findings, and certain internal control related matters that we identified during the audit.

#### **Required Supplementary Information**

Accounting principles generally accepted in the United States of America require that the management's discussion and analysis and budgetary comparison information be presented to supplement the basic financial statements. Such information, although not a part of the basic financial statements, is required by the Governmental Accounting Standards Board, who considers it to be an essential part of financial reporting for placing the basic financial statements in an appropriate operational, economic, or historical context. We have applied certain limited procedures to the required supplementary information in accordance with auditing standards generally accepted in the United States of America, which consisted of inquiries of management about the methods of preparing the information and comparing the information for consistency with management's responses to our inquiries, the basic financial statements, and other knowledge we obtained during our audit of the basic financial statements. We do not express an opinion or provide any assurance on the information because the limited procedures do not provide us with sufficient evidence to express an opinion or provide any assurance.

#### Other Reporting Required by Government Auditing Standards

In accordance with *Government Auditing Standards*, we have also issued a separate report dated March 30, 2023, on our consideration of the District's internal control over financial reporting and on our tests of its compliance with certain provisions of laws, regulations, contracts, and grant agreements and other matters. The purpose of that report is to describe the scope of our testing of internal control over financial reporting and compliance and the results of that testing, and not to provide an opinion on the effectiveness of the District's internal control over financial reporting or on compliance. That report is an integral part of an audit performed in accordance with *Government Auditing Standards* in considering the District's internal control over financial reporting and compliance.

March 30, 2023

Management's Discussion and Analysis (Unaudited) For the Fiscal Year Ended June 30, 2022

Management's Discussion and Analysis (MD&A) offers readers of the Barstow Cemetery District's financial statements a narrative overview of the District's financial activities for the year ended June 30, 2022. This MD&A presents financial highlights, an overview of the accompanying financial statements, an analysis of net position and results of operations, a current-to prior year analysis, a discussion on restrictions, commitments and limitations, and a discussion of significant activity involving capital assets and long-term debt. Please read in conjunction with the financial statements, which follow this section.

#### **FINANCIAL HIGHLIGHTS**

- District's net position increased by approximately 36.3% compared to the prior fiscal year.
- The District experienced an increase in net position of \$491,124.

#### **OVERVIEW OF THE FINANCIAL STATEMENTS**

This discussion and analysis serves as an introduction to the District's financial statements. The District's basic financial statements reflect the combined results of the Operating and Capital Programs and include three components: (1) Statement of Net Position; (2) Statements of Revenues, Expenses, and Changes in Net Position; and (3) Notes to the Financial Statements.

The financial statements accompanying this MD&A present the net position and results of operations during the year ending June 30, 2022. These financial statements have been prepared using the accrual basis of accounting, which is similar to the accounting basis used by for-profit entities. Each financial statement is identified and defined in this section, and analyzed in subsequent sections of this MD&A.

#### **REQUIRED FINANCIAL STATEMENTS**

#### Statement of Net Position

The Statement of Net Position presents information on the District's assets, deferred outflows of resources, liabilities and deferred inflows of resources with the difference between these items reported as net position. Over time, increases or decreases in net position may serve as a useful indicator of whether the financial position of the District is improving or deteriorating. Assets exceed liabilities, resulting in a net position of \$1,845,227 as of June 30, 2022.

#### Statements of Revenues, Expenses, and Changes in Net Position

The Statements of Revenues, Expenses, and Changes in Net Position present information showing how the District's net position changed during the fiscal year. All of the year's revenues and expenses are accounted for in the Statement of Revenues, Expenses, and Changes in Net Position. This statement measures the results of the District's operations for the year and can be used to determine if the District has successfully recovered all of its costs through user fees and other charges. Operating revenues and expenses are related to the District's core activities (sale of internment rights and burial services). General revenues and expenses are not directly related to the core activities of the District (e.g. interest income, interest expense, property taxes). For the fiscal year ended June 30, 2022 net position increased by \$491,124.

Management's Discussion and Analysis (Unaudited) For the Fiscal Year Ended June 30, 2022

#### **REQUIRED FINANCIAL STATEMENTS (continued)**

#### **Fund Financial Statements**

The fund financial statements provide more detailed information about the District's most significant funds – not the District as a whole. Funds are accounting devices the District uses to keep track of specific sources of funding and spending on particular programs. Some funds are required by State law and by granter requirements.

#### FINANCIAL ANALYSIS AND CONDENSED FINANCIAL INFORMATION

#### **Analysis of Net Position**

**Table A-1: Condensed Statement of Net Position** 

	June 30, 2022	Change		
ASSETS				
Current assets	\$ 1,206,327	\$ 1,204,154	\$ 2,173	
Capital assets, net	723,362	304,090	419,272	
Total assets	1,929,689	1,508,244	421,445	
DEFERRED OUTFLOWS	85,284	85,284		
LIABILITIES				
Current liabilities	13,715	34,820	(21,105)	
Non-current liabilities	82,402	183,799	(101,397)	
Total liabilities	96,117	218,619	(122,502)	
DEFERRED INFLOWS	73,629	20,806	52,823	
NET POSITION				
Investment in capital assets	723,362	304,090	419,272	
Restricted	973,431	1,080,563	(107,132)	
Unrestricted	148,434	(30,550)	178,984	
Total net position	\$ 1,845,227	\$ 1,354,103	\$ 491,124	

At the end of the fiscal year, the District shows a balance in its unrestricted net position of \$148,434. The restricted assets increased because of an increased balance in the endowment fund. Unrestricted assets increased which was due to a surplus of revenues in the General Fund.

Management's Discussion and Analysis (Unaudited) For the Fiscal Year Ended June 30, 2022

#### FINANCIAL ANALYSIS AND CONDENSED FINANCIAL INFORMATION (continued)

#### **Analysis of Revenues and Expenses**

Table A-2: Condensed Statements of Activities

	June 30, 2022		Jur	ne 30, 2021	<u>Change</u>			
Program revenues	\$	339,358	\$	452,642	\$	(113,284)		
Expenses		447,745		479,141		(31,396)		
Net program expense		(108,387)		(26,499)		(81,888)		
General revenues		599,511		306,749		292,762		
Change in net position		491,124		280,250		210,874		
Net position								
Beginning of year		1,354,103		1,073,853		280,250		
End of year	\$	1,845,227	\$	1,354,103	\$	491,124		

While the Statement of Net Position shows the change in financial position, the Statements of Revenues, Expenses and Changes in Net Position provides answers to the nature and source of these changes. The main factors in the change in net position is increased program and general revenues, combined with lower expenses.

Table A-3: Total Revenues

					I.	ncrease			
	Jun	e 30, 2022	30, 2022 June 30, 2021			(Decrease)			
Program revenues:		_		_					
Charges for services	\$	316,397	\$	424,438	\$	(108,041)			
Endowment care fees		22,961		28,204		(5,243)			
Total program revenues		339,358		452,642		(113,284)			
General revenues:									
Property taxes		157,573		152,178		5,395			
Other revenues		571,000		8,862		562,138			
Investment earnings		(129,062)		145,709		(274,771)			
Total general revenues		599,511		306,749		292,762			
Total revenues	\$	938,869	\$	759,391	\$	179,478			

Total revenue from all sources increased by 23.6%, or \$179,478, from the prior year due to a cash from grass grant from the Mojave Water Agency and offset by large investment losses in the endowment fund.

Management's Discussion and Analysis (Unaudited) For the Fiscal Year Ended June 30, 2022

#### FINANCIAL ANALYSIS AND CONDENSED FINANCIAL INFORMATION (continued)

#### **Analysis of Revenues and Expenses**

**Table A-4: Total Expenses** 

	Jun	ne 30, 2022	Jun	e 30, 2021	ncrease ecrease)
Expenses:					
Salaries and employee benefits	\$	255,783	\$	300,370	\$ (44,587)
Utilities		37,823		69,826	(32,003)
Services and supplies		142,664		97,470	45,194
Depreciation		11,475		11,475	 
Total expenses	\$	447,745	\$	479,141	\$ (31,396)

Total expenses for the District's operations decreased by 6.6%, or \$31,396, from the prior year due to decreases in employee and benefits costs and utility cost due no longer watering the landscape and paying their water bill in full.

#### **CAPITAL ASSETS**

Net capital assets increased by \$419,272 from the prior year due to investments in landscape improvements during the fiscal year.

Table A-5: Capital Assets at Year-End, Net of Depreciation

	Balance June 30, 2022			Balance ne 30, 2021	Increase (Decrease)		
Capital assets:		_		_		_	
Non Depreciable assets	\$	443,587	\$	12,840	\$	430,747	
Depreciable assets		691,849		691,849		-	
Accumulated depreciation		(412,074)		(400,599)		(11,475)	
		_		_		_	
Total capital assets, net	\$	723,362	\$	304,090	\$	419,272	

#### **ANALYSIS OF INDIVIDUAL DISTRICT FUNDS**

#### **General Operating Fund**

Total budgeted expenditures for the fiscal year show expenditures exceeding revenues. The actual results for the year show revenues exceeding expenditures by \$77,268. Higher than anticipated revenues offset by higher than projected expenditures for capital outlay led to an ending fund balance of \$(243,070).

Management's Discussion and Analysis (Unaudited) For the Fiscal Year Ended June 30, 2022

#### FINANCIAL ANALYSIS AND CONDENSED FINANCIAL INFORMATION (continued)

#### **Analysis of Individual District Funds**

#### **Endowment Care Fund**

The Endowment Care Fund decreased by \$107,132 over the prior year. The principal portion of this fund is restricted and cannot be used for general operations. The decrease is due to investment losses on the principal portion offset by endowment fees charged for services.

#### **Pre-Need Fund**

The Pre-Need Fund increased by \$53,142 over the prior year. The District continued to account for preneed sales within this fund for the fiscal year.

#### **FACTORS AFFECTING CURRENT FINANCIAL POSITION**

The District is heavily reliant on generating at-need and pre-need sales to help operations. Any disruption in the number of services performed during a given year will have a dramatic impact on the level of spending the district can accommodate with spending down reserves.

#### CONTACTING THE DISTRICT'S FINANCIAL MANAGEMENT

This financial report is designed to provide our Board of Trustees, citizens, customers, taxpayers, and creditors with a general overview of the District's finances and to demonstrate the District's accountability for the funds it receives and the stewardship of the facilities it owns and operates. If you have questions about this report or need additional information, please contact the Barstow Cemetery District at 37067 Irwin Road, Barstow, CA 92311, (760) 256-2797.

Statement of Net Position June 30, 2022

	vernmental Activities
ASSETS	
Current assets:	
Cash and cash equivalents	\$ 300,645
Accounts receivable	141,191
Investments	764,491
Non-current assets:	700.000
Capital assets, net of accumulated depreciation	 723,362
Total assets	1,929,689
DEFERRED OUTFLOWS OF RESOURCES	
Deferred outflows of resources for pension	85,284
LIABILITIES	
Current liabilities	
Accounts payable	13,715
Non-current liabilities:	
Due within one year - compensated absences	4,557
Due in more than one year - pension liability	 77,845
Total liabilities	96,117
DEFERRED INFLOWS OF RESOURCES	
Deferred inflows of resources for pension	 73,629
NET POSITION	
	702 262
Net investment in capital assets Restricted for:	723,362
Nonexpendable	970,884
Expendable	2,547
Unrestricted	148,434
Net position	\$ 1,845,227
'	 

Statement of Activities For the Fiscal Year Ended June 30, 2022

	Governmental Activities		
EXPENSES Salaries and employee benefits Utilities Services and supplies	\$	255,783 37,823 142,664	
Depreciation  Total expenses		11,475 447,745	
PROGRAM REVENUES Charges for current services		339,358	
Net program revenues (expenses)		(108,387)	
GENERAL REVENUES Property taxes Investment income Other revenues		157,573 (129,062) 571,000	
Total genral revenues		599,511	
Change in net position		491,124	
Net position, July 1, 2021		1,354,103	
Net position, June 30, 2022	\$	1,845,227	

Balance Sheet – Governmental Funds June 30, 2022

	General Fund		Permaner Fund  General Endowme Fund Care Fund		Special Revenue Fund Pre-Need Fund			Total overnmental Funds
ASSETS Cash and cash equivalents Investments Due from other funds Accounts receivable	\$	174,800 - - -	\$	125,824 764,491 83,116	\$	21 - 321,039 141,191	\$	300,645 764,491 404,155 141,191
Total assets	\$	174,800	\$	973,431	\$	462,251	\$	1,610,482
LIABILITIES AND FUND BALANCES Liabilities Accounts payable Due to other funds  Total liabilities	\$	13,715 404,155 417,870	\$	- - -	\$	- - -	\$	13,715 404,155 417,870
Fund balance Nonspendable Restricted Assigned Unassigned		- - - (243,070)		970,884 2,547 - -		- - 462,251 -		970,884 2,547 462,251 (243,070)
Total fund balances		(243,070)		973,431		462,251		1,192,612
Total liabilities and fund balances	\$	174,800	\$	973,431	\$	462,251	\$	1,610,482

Reconciliation of the Governmental Fund Balance Sheet to the Statement of Net Position

June 30, 2022

#### Total fund balances - governmental funds

\$ 1,192,612

Amounts reported for governmental activities in the statement of net position are different because:

Capital assets net of accumulated depreciation, used in governmental activities are not financial resources and therefore, are not reported as assets in governmental funds.

Cost of capital assets: 1,135,436
Accumulated depreciation: (412,074)

Capital assets, net of depreciation 723,362

The assets and liabilities below are not due and payable in the current period and therefore are not reported in the governmental funds:

Deferred outflows of resources - pension 85,284
Deferred inflows of resources - pension (73,629)
Net pension liability (77,845)
Compensated absences (4,557)

Total net position - governmental activities

\$ 1,845,227

Statement of Revenues, Expenditures and Changes in Fund Balances – Governmental Funds

For the Fiscal Year Ended June 30, 2022

			P	ermanent Fund		Special enue Fund		Total
	General		E	ndowment	Р	re-Need	Go	vernmental
		Fund		Care Fund		Fund		Funds
REVENUES								
Property taxes	\$	157,573	\$	-	\$	-	\$	157,573
Charges for current services		263,255		22,961		53,142		339,358
Other revenues		571,000		-		-		571,000
Investment income		1,031		(130,093)		-		(129,062)
Total revenues		992,859		(107,132)		53,142		938,869
EXPENDITURES Current:								
Salaries and employee benefits		304,357		-		-		304,357
Utilities		37,823		-		-		37,823
Services and supplies		142,664		-		-		142,664
Capital outlay		430,747						430,747
Total expenditures		915,591						915,591
Net change in fund balances		77,268		(107,132)		53,142		23,278
FUND BALANCE								
Fund balances, July 1, 2021		(320,338)		1,080,563		409,109		1,169,334
Fund balances, June 30, 2022	\$	(243,070)	\$	973,431	\$	462,251	\$	1,192,612

Reconciliation of the Statement of Revenues, Expenditures, and Changes in Fund Balances – Governmental Funds to the Statement of Activities For the Fiscal Year Ended June 30, 2022

#### Net change in fund balances - total governmental funds

23,278

Amounts reported for governmental activities in the statement of activities are different because:

Some expenses reported in the statement of activities do not require the use of current financial resources and, therefore, are not reported as expenditures in governmental funds.

Net pension expense Compensated absences 47,347

1,227

Governmental funds report capital outlay as expenditures, however, in the statement of activities the cost of those assets is allocated over their estimated useful lives as depreciation expense. The difference between capital outlay expenditures and depreciation expense for the period is:

Expenditures for capital outlay Depreciation expense

430,747

(11,475)

Net:

419,272

Change in net position - governmental activities

\$ 491,124

Notes to Financial Statements June 30, 2022

#### NOTE 1 – DESCRIPTION OF ORGANIZATION AND SIGNIFICANT ACCOUNTING POLICIES

#### **Description of Organization**

The Barstow Cemetery District (the District) is a public cemetery district operating under the provisions of the Health and Safety Code Sections 8890 et seq. The District was established as a "for profit" cemetery in the 1930s. In the 1960s the County of San Bernardino took over operations of the cemetery and continues to operate it as a special district. The District is governed by a Board of Trustees (Board) that acts as the authoritative body of the entity. The Board is comprised of five members appointed by the County Supervisors. Each member serves a term of four years; there are no term limits for reappointment.

#### **Reporting Entity**

The accounting policies of the District conform to accounting principles generally accepted in the United States of America as applicable to governments and to general practice within California Special Districts. The District accounts for its financial transactions in accordance with the policies and procedures of the State Controller's Office Division of Local Government Fiscal Affairs Minimum Audit Requirements and Reporting Guidelines for California Special Districts.

The preparation of these financial statements requires management to make estimates and assumptions. Those estimates and assumptions affect the reported amounts of assets, liabilities, revenues, and expenditures, as well as the disclosure of contingent assets and liabilities. Actual results could differ from those estimates. Management also determines the accounting principles to be used in the preparation of the financial statements. A description of the significant accounting policies employed in the preparation of these financial statements follows:

Accounting principles generally accepted in the United States of America require that these financial statements present the accounts of the District and any of its component units. Component units are legally separate entities of which the District is considered to be financially accountable or otherwise has a relationship, which is such that the exclusion of the entity would cause the financial statements to be misleading. Blended component units are considered, in substance, part of the District's operations, so the accounts of these entities are to be combined with the data of the District. Component units, which do not meet these requirements, are reported in the financial statements as discrete units to emphasize their separate legal status. However, the District has determined that it is not financially accountable for, nor has any other relationship with, any other organization, which would require its inclusion in these financial statements.

#### **Government-Wide and Fund Financial Statements**

The government-wide financial statements (i.e., the statement of net position and the statement of activities) report information on all of the nonfiduciary activities of the District. The effect of interfund activity has been removed from these statements. Governmental activities, which normally are supported by taxes and intergovernmental revenues, are reported separately, compared to business-type activities, which rely to a significant extent on fees and charges for support. The District currently has no business-type activities.

The statement of activities demonstrates the degree to which the direct expenses of a given function or segment are offset by program revenues. Direct expenses are those that are clearly identifiable with a specific function or segment. Program revenues include 1) charges to customers or applicants who purchase, use or directly benefit from goods, services, or privileges provided by a given function or segment and 2) grants and contributions that are restricted to meeting the operational or capital requirements of a particular function or segment.

Notes to Financial Statements June 30, 2022

# NOTE 1 – DESCRIPTION OF ORGANIZATION AND SIGNIFICANT ACCOUNTING POLICIES (continued)

#### **Government-Wide and Fund Financial Statements (continued)**

Taxes and other items not properly included among program revenues are reported instead as general revenues. Major individual governmental funds are reported as separate columns in the fund financial statements.

#### Measurement Focus, Basis of Accounting, and Financial Statement Presentation

The government-wide financial statements are reported using the economic resources measurement focus and the accrual basis of accounting. Revenues are recorded when earned and expenses are recorded at the time liabilities are incurred, regardless of when the related cash flows take place. Nonexchange transactions, in which the District gives (or receives) value without directly receiving (or giving) equal value in exchange, include property taxes, payments for services, and donations. On an accrual basis, revenue from property taxes is recognized in the fiscal year in which all eligibility requirements have been satisfied.

Governmental fund financial statements are reported using the current financial resources measurement focus and the modified accrual basis of accounting. Under the modified accrual basis of accounting, revenues are recognized when susceptible to accrual (i.e., when they are "measurable and available"). "Measurable" means the amount of the transaction can be determined and "available" means collectible within the current period. Revenues are considered to be available when they are collectible within the current period or soon enough thereafter to pay liabilities of the current period. For this purpose, the District considers all revenues available if they are collected within 120 days after yearend, except for contracts for services which are recognized at the time the contract is signed. Property taxes and investment income are susceptible to accrual. Expenditures are recorded when a liability is incurred, as under accrual accounting. However, expenditures related to compensated absences and claims and judgments, are recorded only when payment is due. Permanent funds account for assets for which the principal may not be spent.

The fund financial statements provide information about the District's funds. The emphasis of fund financial statements is on major governmental funds, each displayed in a separate column.

The District reports the following major governmental funds:

**General Fund:** This fund is used to account for all financial resources of the District except those required to be accounted for in another fund. Included are transactions for services, rents, property taxes, and interest. The general fund balance is available to the District for any purpose provided it is expended or transferred according to the rules of the Health and Safety Code and by approval of the Board of Trustees.

**Endowment Care Fund:** This fund is used to account for financial resources to be used for future maintenance of the Cemetery at such time when all lots have been sold and there is no longer revenue generated from such sales. The resources are derived from an endowment care fee assessed on each sale of a burial right and earnings on these resources. The principal must be preserved intact. Endowment Fund is in accordance with Section 9065(e) of the California Health and Safety Code.

**Pre-Need Fund:** This fund accounts for funds received on account from cemetery customers whom are prepaying internment services. The prepayments received on accounts accrue interest. The interest is used to cover inflationary increases to burial costs when used.

Notes to Financial Statements June 30, 2022

# NOTE 1 – DESCRIPTION OF ORGANIZATION AND SIGNIFICANT ACCOUNTING POLICIES (continued)

#### Measurement Focus, Basis of Accounting, and Financial Statement Presentation (continued)

Revenue resulting from exchange transactions, in which each party gives and receives essentially equal value, is recorded on the accrual basis when the exchange takes place. On a modified accrual basis, revenue is recorded in the fiscal year in which the resources are measurable and become available. Available means that the resources will be collected within the current fiscal year. Generally, available is defined as collectible within 60 days.

Non-exchange transactions, in which the District receives value without directly giving equal value in return, include property taxes, certain grants, entitlements, and donations. Revenue from property taxes is recognized in the fiscal year in which the taxes are received. Revenue from certain grants, entitlements, and donations is recognized in the fiscal year in which all eligibility requirements have been satisfied. Eligibility requirements include time and purpose requirements. On a modified accrual basis, revenue from non-exchange transactions must also be available before it can be recognized.

#### **Budgetary Data**

Health and Safety Code Section 9070(a) states that on or before August 30 of each year, the board of trustees shall adopt a final budget, which shall conform to the accounting and budgeting procedures for special districts contained in Subchapter 3 (commencing with § 1031.1) of, and Article 1 (commencing with § 1121) of Subchapter 4 of Division 2 of Title 2 of the California Code of Regulations. The board of trustees may divide the annual budget into categories, including, but not limited to maintenance and operation, employee compensation, interest and redemption for indebtedness, as well as reserves (for endowment income fund, capital outlay, pre-need, contingencies, and unallocated general reserve).

The District follows these procedures in establishing budgetary data reflected in the Required Supplementary Information – Budgetary Comparison Schedule. The annual budget is a complete financial plan for the ensuing budget year and consists of an operating budget and a capital budget. The General Fund is the only Fund for which an annual budget is legally adopted on a basis consistent with generally accepted accounting principles (GAAP). The Board then considers the proposed budget at its regular meeting, which is open to the public.

#### **Property Taxes**

Property taxes attach as an enforceable lien on property as of January 1, each year. Secured property taxes are levied on July 1 and are payable in two installments, on December 10 and April 10. The County of San Bernardino Assessor's Office assesses all real and personal property within the County each year.

Property tax in California is levied in accordance with Article 13A of the State Constitution at one (1%) of countywide assessed valuations. The County of San Bernardino Treasurer's Office remits an undisclosed portion of the one (1%) current and delinquent property tax collections to the District throughout the year.

#### **Pension**

The District follows *GASB Statement No. 68, Accounting and Financial Reporting for Pensions* which became applicable as of July 2014. This statement requires accrual-based measurement and recognition of the cost of pension benefits during the periods when employees render their services.

GASB 68 requires that the reported results must pertain to liability and asset information within certain defined timeframes.

Notes to Financial Statements June 30, 2022

# NOTE 1 – DESCRIPTION OF ORGANIZATION AND SIGNIFICANT ACCOUNTING POLICIES (continued)

#### **Deposits and Investments**

The District's cash and cash equivalents are considered to be cash on hand, demand deposits, and short-term investments with original maturities of three months or less from the date of acquisition. State statutes mandate the District maintain substantially all of its cash in the San Bernardino County Treasury. The County's investment pool operates in accordance with appropriate state laws and regulations. The fair value of the District's position in the pool is not the same as the value of the pooled shares. The method used to determine the value of participants' equity withdrawn is based on the book value, amortized cost plus accrued interest, multiplied by the District's percentage at the date of such withdrawal. The County Treasurer's investments, including U.S. Treasury and Agency securities, are carried at fair value based on current market prices. Bond anticipation notes are carried at fair value. Commercial paper is carried at amortized cost. Investments in bankers' acceptances and nonparticipating guaranteed investment contracts are carried at fair value based on net realizable value.

The District has adopted GASB Statement No. 72, Fair Value Measurement and Application; investments are measured at fair value on a recurring basis. Recurring fair value measurements are those that GASB Statements require or permit in the statement of net position at the end of each reporting period. Mutual funds are carried at fair value based on the funds' share price. Local agency obligations are carried at fair value based on the value of each participating dollar.

#### Receivables and Allowance for Doubtful Accounts

Contracts for services include both preneed and at-need receivables to be collected. The accounts are evaluated on an annual basis to determine those that may not be collectable using the specific identification method. The allowance for accounts receivable is based on those accounts that have been identified as uncollectable that must be approved by the District's Board of Trustees to be written-off. At June 30, 2022 there was no allowance for accounts receivable.

#### Inventory

Inventory of preneed supplies and fuel is valued at the lower of cost or market using the first-in/first-out method. The costs of government fund-type inventories are recorded as expenditures when consumed rather than when purchased. As of June 30, 2022, the district had no inventory balances.

#### **Capital Assets**

Capital assets, which include property, plant, equipment, and infrastructure assets, are reported in the government-wide financial statements. Capital assets are defined by the District as assets with an initial, individual cost of more than \$1,000 and an estimated useful life of five years or more. Such assets are recorded at historical cost or estimated historical cost if purchased or constructed. Donated capital assets are recorded at estimated fair market value at the date of donation. The costs of normal maintenance and repairs that do not add to the value of the asset or materially extend assets lives are not capitalized.

Capital assets are depreciated using the straight-line method over the estimated useful lives. Estimated service lives for the District's classes of assets are as follows:

Description	Estimated Lives
Buildings and Improvements	20-40 years
Machinery, Vehicles, and Equipment	10-15 vears

Notes to Financial Statements June 30, 2022

# NOTE 1 – DESCRIPTION OF ORGANIZATION AND SIGNIFICANT ACCOUNTING POLICIES (continued)

#### **Interfund Balances and Transfers**

Activity between funds that are representative of lending/borrowing arrangements outstanding at year-end are referred to as due to/from other funds (i.e. current portion of interfund loans). Interfund transfers occur because the District receives charges for services through the special revenues funds and transfers these funds to the general fund as expenditures are incurred or due to contractual requirements.

#### **Deferred Outflows of Resources and Deferred Inflows of Resources**

In addition to assets, the statement of financial position will sometimes report a separate section for deferred outflows of resources. This separate financial statement element represents the consumption of net position that applies to a future period and so will not be recognized as an outflow of resources until then.

In addition to liabilities, the statement of financial position will sometimes report a separate section for deferred inflow of resources. This separate financial statement element represents an acquisition of net position that applies to a future period and so will not be recognized as an inflow of resources until that time.

Currently, the District has deferred inflows/outflows of resources for its pension plan.

#### **Net Position**

Net position is classified into three components: net investment in capital assets; restricted; and unrestricted. These classifications are defined as follows:

- Net investment in capital assets This component of net position consists of capital assets, including
  restricted capital assets, net of accumulated depreciation and reduced by the outstanding balances of
  any bonds, mortgages, notes, or other borrowings that are attributable to the acquisition, construction,
  or improvement of those assets. If there are significant unspent related debt proceeds at year-end, the
  portion of the debt attributable to the unspent proceeds are not included in the calculation of net
  investment in capital assets. Rather, that portion of the debt is included in the same net position
  component as the unspent proceeds.
- **Restricted** This component of net position consists of constraints placed on net position use through external constraints imposed by creditors (such as through debt covenants), grantors, contributors, or laws or regulations of other governments or constraints imposed by law through constitutional provisions or enabling legislation.
- **Unrestricted net position** This component of net position consists of net position that does not meet the definition of "net investment in capital assets" or "restricted".

When both restricted and unrestricted resources are available for use, it is the District's policy to use restricted resources first, then unrestricted resources as they are needed.

Notes to Financial Statements June 30, 2022

# NOTE 1 – DESCRIPTION OF ORGANIZATION AND SIGNIFICANT ACCOUNTING POLICIES (continued)

#### Pension

The District follows GASB Statement No. 68, Accounting and Financial Reporting for Pensions as of July 1, 2014. This statement requires accrual-based measurement and recognition of the cost of pension benefits during the periods when employees render their services.

For purposes of measuring the net pension liability, deferred outflows and inflows of resources related to pensions, and pension expense, information about the fiduciary net position of the Barstow Cemetery District's California Public Employees' Retirement System (CalPERS) plan (Plan) and additions to/deductions from the Plan's fiduciary net position have been determined on the same basis as they are reported by the CalPERS. For this purpose, benefit payments (including refunds of employee contributions) are recognized when currently due and payable in accordance with the benefit terms. Investments are reported at fair value. CalPERS audited financial statements are publicly available reports that can be obtained at CalPERS' website under Forms and Publications.

GASB 68 requires that the reported results must pertain to liability and asset information within certain defined timeframes. For this report, the following timeframes are used:

Valuation Date (VD) June 30, 2020 Measurement Date (MD) June 30, 2021

Measurement Period (MP) July 1, 2020 to June 30, 2021

#### **Fund Balances**

The fund balance for governmental funds is reported in classifications based on the extent to which the government is bound to honor constraints on the specific purposes for which amounts in those funds can be spent.

- **Nonspendable:** Fund balance is reported as nonspendable when the resources cannot be spent because they are either in a nonspendable form or legally or contractually required to be maintained intact. Resources in nonspendable form include inventories and prepaid assets.
- **Restricted:** Fund balance is reported as restricted when the constraints placed on the use of resources are either externally imposed by creditors, grantors, contributors, or laws or regulations of other governments; or imposed by law through constitutional provision or by enabling legislation.
- **Committed:** The District's highest decision-making level of authority rests with the District's Board. Fund balance is reported as committed when the Board passes a resolution that places specified constraints on how resources may be used. The Board can modify or rescind a commitment of resources through passage of a new resolution.
- **Assigned:** Resources that are constrained by the District's intent to use them for a specific purpose, but are neither restricted nor committed, are reported as assigned fund balance. Intent may be expressed by either the Board, committees (such as budget or finance), or officials to which the Board has delegated authority.
- **Unassigned:** Unassigned fund balance represents fund balance that has not been restricted, committed, or assigned and may be utilized by the District for any purpose.

When expenditures are incurred, and both restricted and unrestricted resources are available, it is the District's policy to use restricted resources first, then unrestricted resources in the order of committed, assigned, and then unassigned, as they are needed.

Notes to Financial Statements June 30, 2022

# NOTE 1 – DESCRIPTION OF ORGANIZATION AND SIGNIFICANT ACCOUNTING POLICIES (continued)

#### **Compensated Absences**

The liability for compensated absences reported in the government-wide statements consists of unpaid, accumulated annual and vacation leave balances. The liability has been calculated using the vesting method, in which leave amounts for both employees who currently are eligible to receive termination payments and other employees who are expected to become eligible in the future to receive such payments upon termination are included.

Compensated absences expected to be paid with expendable available resources are accrued and recorded as liabilities and expenditures of the general fund. Amounts not expected to be liquidated with expendable available financial resources are reported in the government-wide financial statements.

#### **Use of Estimates**

The preparation of financial statements in conformity with generally accepted accounting principles requires management to make estimates and assumptions that affect the reported amounts of assets and liabilities and disclosure of contingent assets and liabilities at the date of the financial statements and the reported amounts of revenues and expenditures during the reported period. Actual results could differ from those estimates.

Notes to Financial Statements June 30, 2022

#### NOTE 2 – CASH AND INVESTMENTS

Cash and investments at June 30, 2022, are reported at fair value and consisted of the following:

External Investment Pool - Cash in San Bernardino County Treasury Deposits - Local banks	\$ 144,174 156,471
Total cash and cash equivalents	 300,645
Investments	764,491
Total cash and investments	\$ 1,065,136

California statutes authorize governments to invest idle or surplus funds in a variety of credit instruments as provided for in the California Government Code, Section 53600, Chapter 4 – Financial Affairs. The table below identifies the investment types that are authorized for the District by the California Government Code (or the District's investment policy, where more restrictive) that address interest rate risk, credit risk, and concentration of credit risk. For the year ended June 30, 2022, the District's permissible investments included the following instruments:

	Maximum
Authorized Investment Type	Maturity
U.S. Treasury Obligations	5 years
U.S. Agency Securities	5 years
Insured or Collateralized Certificates of Deposit	5 years
State of California Local Agency Investment Fund	N/A
Local Government Investment Pools	N/A
Money Market Funds	N/A
Passbook Savings and Money Market Accounts	N/A

#### **Pooled Funds**

The District maintains balances of cash in the County Treasury in each of its funds at June 30, 2022. The County pools and invests the cash. These pooled funds are carried at cost which approximates fair value. Interest earned is deposited to participating funds. Any investment losses are proportionately shared by all funds in the pool.

Because the District's deposits are maintained in a recognized pooled investment fund under the care of a third party and the District's share of the pool does not consist of specific, identifiable investment securities owned by the District, no disclosure of the individual deposits and investments or related custodial credit risk classifications is required.

In accordance with applicable state laws, the County Treasurer may invest in derivative securities with the State of California. However, at June 30, 2022, the County Treasurer has represented that the Pooled Investment Fund contained no derivatives or other investments with similar risk profiles.

Notes to Financial Statements June 30, 2022

#### **NOTE 2 – CASH AND INVESTMENTS (continued)**

#### **Custodial Credit Risk – Deposits and Investments**

Custodial credit risk for deposits is the risk that in the event of a bank failure, the District will not be able to recover its deposits or will not be able to recover collateral securities that are in the possession of an outside party. The custodial credit risk for investments is the risk that in the event of a failure of the counter party (e.g. broker-dealer) to a transaction, the District will not be able to recover the value of its investment or collateral securities that are in the possession of another party.

Neither the California Government Code nor the County's investment policy contains legal or policy requirements that would limit the District's exposure to custodial credit risk for deposits or investments, except that the California Government Code requires that a financial institution secure deposits made by state or local government units by pledging securities in an undivided collateral pool held by a depository regulated under state law. The market value of the pledged securities in the collateral pool must equal at least 110% of the total amount deposited by the public agencies. California law also allows financial institutions to secure District deposits by pledging first trust deed mortgage notes having a value of 150% of the secured public deposits.

#### **Concentration of Credit Risk**

The District's investment policy places limits on the amounts the District may invest in any one issuer or type of investment and as of June 30, 2022, and the District was in compliance with its investment policy.

#### **Investment Valuation**

The District categorizes the fair value measurements of its investments based on the hierarchy established by generally accepted accounting principles. The fair value hierarchy, which has three levels, is based on the valuation inputs used to measure an asset's fair value: Level 1 inputs are quoted prices in active markets for identical assets; Level 2 inputs are significant other observable inputs; Level 3 inputs are significant unobservable inputs. The District does not have any investments that are measured using Level 3 inputs.

The following presentation represents investment disclosures for investments held by the District as of June 30, 2022.

	Level 1	Level 2		Le	evel 3	lotal	
Corporate bonds	\$ 336,376	\$	-	\$	-	\$ 336,376	
Government/Municipal bonds	7,645		-		-	7,645	
Mutual Funds	420,470		-		-	420,470	
	\$ 764,491	\$	-	\$	-	\$ 764,491	
				:===			

Notes to Financial Statements June 30, 2022

#### **NOTE 3 – ACCOUNTS RECEIVABLE**

Accounts receivable consisted of the following at June 30, 2022:

	Pre-Need Fund			
Pre-Need Contracts	\$	141,191		
Total	\$	141,191		

#### **NOTE 4 – PROPERTY TAXES**

Property taxes allocated to the District for the year ended June 30, 2022 were as follows:

Current:	
Secured	\$ 98,900
Unsecured	3,418
Supplemental	3,358
Tax relief subventions	809
Unitary	19,062
Prior:	
Secured	2,110
Unsecured	262
Redevelopment	 29,654
Total	\$ 157,573

#### **NOTE 5 – NEGATIVE FUND BALANCE**

At June 30, 2022, the District had a negative fund balance in its General Fund (\$243,070). The negative fund balance in the General Fund was caused by the General Fund owing amounts to its other funds for charges for services. At June 30, 2022, the General Fund owed \$321,039 to the Pre-Need Fund and \$83,116 to the Endowment Fund.

Notes to Financial Statements June 30, 2022

#### **NOTE 6 – CAPITAL ASSETS AND DEPRECIATION**

Capital asset activity for the year ended June 30, 2022, was as follows:

ons Retirements June 30, 2022
- \$ - \$ 12,840
),747 - 430,747
),747 - 443,587
519,289
<u>-</u> <u>- 172,560</u>
- 691,849
),635) - (240,354)
(840) - (171,720)
- (412,074)
- 279,775
<del></del> -
9,272 \$ - \$ 723,362
)

Depreciation expense for cemetery operations amounted to \$11,475 for the fiscal year ended June 30, 2022. The district has no estimated costs remaining on current contracts.

#### **NOTE 7 – RISK MANAGEMENT**

The District is exposed to various risks of loss related to torts; theft of, damage to, and destruction of assets; errors and omissions; injuries to employees and natural disasters. During fiscal year ending June 30, 2022, the District was insured with the American Alternative Insurance Corporation for general liability, property damage, employee dishonesty, and automobile liability. Preferred Employers Insurance Company provides the District with worker's compensation insurance for all employees in full time positions. Unemployment insurance is provided through the State of California's Employment Development Department. Settled claims have not exceeded this commercial coverage in any of the past three years. There has not been a significant reduction in coverage from the prior year.

#### **NOTE 8 – NON-CURRENT LIABILITIES**

A schedule of changes in non-current liabilities for the fiscal year ended June 30, 2022, is shown below:

	 lance 1, 2021	Additions Dec		Additions Decreases			alance 30, 2022	Due Within One Year	
Compensated absences	\$ 5,784	\$	-	\$	1,227	\$	4,557	\$	4,557

Notes to Financial Statements June 30, 2022

#### **NOTE 9 – FUND BALANCE**

At June 30, 2022, fund balances of the District's governmental funds were classified as follows:

#### NOTE 10 - COMMITMENTS, CONTINGENCIES AND OTHER UNCERTAINTIES

The District is involved in routine litigation incidental to its business and may be subject to claims and litigation from outside parties. After consultation with legal counsel, management believes the ultimate outcome of such matters, if any, will not materially affect its financial condition.

Investment securities are exposed to various risks such as interest rate, market and credit. The financial markets in recent months have shown heightened volatility and the markets are significantly down. Due to the level of uncertainty related to changes in the value of investment securities, it is at least reasonably possible that changes in the various risk factors, in the near term could materially affect investment balances and the amounts reported in the financial statements. Additionally, many mutual funds invest in the securities of foreign companies, which involve special risks and considerations not typically associated with investing in U.S. companies.

Notes to Financial Statements June 30, 2022

#### **NOTE 11 – PENSION PLAN**

#### Plan Description, Benefits Provided and Employees Covered

All qualified permanent and probationary employees are eligible to participate in the Barstow Cemetery District Cost-Sharing Multiple-Employer Defined Benefit Pension Plan (Plan) administered by the California Public Employees' Retirement System (CalPERS). The Plan consists of an individual rate plan within a miscellaneous risk pool. Plan assets may be used to pay benefits for any employer rate plan of the miscellaneous pools. Accordingly, rate plans within the miscellaneous pools are not separate plans under GASB Statement No. 68.

Individual employers may sponsor more than one rate plan in the miscellaneous pools. Barstow Cemetery District sponsors two rate plans (Classic and PEPRA). Benefit provisions under the Plan are established by State statute and Barstow Cemetery District resolution. CalPERS issues publicly available reports that include a full description of the pension plan regarding benefit provisions, assumptions and membership information that can be found at CalPERS' website.

#### **Benefits Provided**

CalPERS provides service retirement and disability benefits, annual cost of living adjustments and death benefits to plan members, who must be public employees and beneficiaries. Benefits are based on years of credited service, equal to one year of full time employment. Members with five years of total service are eligible to retire at age 55 with statutorily reduced benefits. All members are eligible for non-duty disability benefits after 10 years of service. The death benefit is one of the following: the Basic Death Benefit, the 1957 Survivor Benefit, or the Optional Settlement 2W Death Benefit. The cost of living adjustments for each plan are applied as specified by the Public Employees' Retirement Law.

#### **Contribution Description**

Section 20814(c) of the California Public Employees' Retirement Law (PERL) requires that the employer contribution rates for all public employers be determined on an annual basis by the actuary and will be effective on the July 1 following notice of a change in the rate. Funding contributions for the Plan are determined annually on an actuarial basis as of June 30 by CalPERS. The actuarially determined rate is the estimated amount necessary to finance the costs of benefits earned by employees during the year, with an additional amount to finance any unfunded accrued liability. The District is required to contribute the difference between the actuarially determined rate and the contribution rate of employees. The District's contributions to the Plan for the year ended June 30, 2022 were \$52,012.

For the measurement period ended June 30, 2021 (the measurement date), the active employee contribution rate is 7.100 percent of annual pay, and the employer's contribution rate is 8.650 percent (7.590 percent for PEPRA) of annual payroll. Employer contributions rates may change if plan contracts are amended. It is the responsibility of the employer to make necessary accounting adjustments to reflect the impact due to any Employer Paid Member Contributions or situations where members are paying a portion of the employer contribution. CalPERS collects employer contributions for the Plan as a percentage of payroll for the normal cost portion as noted in the rates above and as a dollar amount for contributions toward the unfunded liability. The dollar amounts are billed on a monthly basis.

Notes to Financial Statements June 30, 2022

#### **NOTE 11 – PENSION PLAN (continued)**

Pension Liabilities, Pension Expenses and Deferred Outflows/Inflows of Resources Related to Pensions At June 30, 2022, the District reported a net pension liability of \$77,845 for its proportionate share of the net pension liability. The net pension liability was measured as of June 30, 2021, and the total pension liability used to calculate the net pension liability was determined by an actuarial valuation as of June 30, 2020, rolled forward to June 30, 2021, using standard update procedures. The District's proportion of the net pension liability was based on a projection of the District's long-term share of contributions to the pension plan relative to the projected contributions of all participants actuarially determined.

At June 30, 2022, the District's net pension liability as a proportion of the miscellaneous pool was 0.004100%. The District recognized pension expense of \$47,347 for the year ended June 30, 2022. At June 30, 2022, the District reported deferred outflows of resources and deferred inflows of resources related to pensions from the following sources:

flows Deferred Inflows of Resources
,298 \$ 543
,244 5,131
-
,730 -
- 67,955
,012
284 \$ 73,629
,,,,,,,,,,,,,,,,,,,,,,,,,,,,,,,,,,,,,,,

The \$52,012 reported as deferred outflows of resources related to the pension resulting from District contributions subsequent to the measurement date will be recognized as a reduction of the net pension liability in the year ended June 30, 2022.

Other amounts reported as deferred outflows of resources and deferred inflows of resources related to pensions will be recognized in pension expense as follows:

	Deferred				
Fiscal Year Ending	Out	flows/(Inflows)			
June 30	of Resources				
2023	\$	(6,516)			
2024		(3,178)			
2025		(11,884)			
2026		(18,779)			
	\$	(40,357)			

Notes to Financial Statements June 30, 2022

#### **NOTE 11 – PENSION PLAN (continued)**

#### Actuarial Methods and Assumptions Used to Determine Total Pension Liability

The June 30, 2020 total pension liability was based on the following actuarial methods and assumptions:

Valuation Date June 30, 2020
Measurement Date June 30, 2021
Actuarial Cost Method Entry-Age Normal

Actuarial Assumptions:

Discount Rate 7.15%
Inflation 2.50%
Payroll Growth 3.00%

Projected Salary Increase Varies by Entry Age & Service

Investment Rate of Return 7.5% net of pension plan investment and

administrative expenses; includes inflation

Retirement Age The probabilities of Retirement are based on the 2010

CalPERS Experience Study for the period from 1997 to

2007.

Mortality Rate Table (1) Derived using CalPERS Membership Data for all Funds

Post Retirement Benefits

Increase

Contract COLA up to 2.50% until Purchasing Power Protection Allowance Floor on Purchasing Power

applies

(1) The mortality table used was developed based on CalPERS' specific data. The table includes 15 years of mortality improvements using Society of Actuaries Scale 90% of scale MP 2016. For more details on this table, please refer to the 2014 experience study report (based on CalPERS demographic data from 1997 to 2015) that can be found on the CalPERS website.

All other actuarial assumptions used in the June 30, 2020 valuation were based on the results of an actuarial experience study for the fiscal years 1997 to 2011, including updates to salary increase, mortality and retirement rates. The Experience Study report can be obtained at CalPERS' website at www.calpers.ca.gov under Forms and Publications.

#### **Change in Assumption**

There were no changes in assumptions.

#### **Discount Rate**

The discount rate used to measure the total pension liability was 7.15 percent. The discount rate was changed from 7.65 percent (net of administrative expense) to 7.15 percent. To determine whether the municipal bond rate should be used in the calculation of a discount rate for each plan, CalPERS stress tested plans that would most likely result in a discount rate that would be different from the actuarially assumed discount rate. Based on the testing, none of the tested plans run out of assets. Therefore, the current 7.15 percent discount rate is adequate and the use of the municipal bond rate calculation is not necessary.

Notes to Financial Statements June 30, 2022

#### **NOTE 11 – PENSION PLAN (continued)**

The long term expected discount rate of 7.15 percent is applied to all plans in the Public Employees Retirement Fund. The stress test results are presented in a detailed report called "GASB Crossover Testing Report" that can be obtained at CalPERS' website under the GASB 68 section.

The long-term expected rate of return on pension plan investments was determined using a building-block method in which best-estimate ranges of expected future real rates of return (expected returns, net of pension plan investment expense and inflation) are developed for each major asset class.

In determining the long-term expected rate of return, staff took into account both short-term and long-term market return expectations as well as the expected pension fund (PERF) cash flows. Such cash flows were developed assuming that both members and employers will make their required contributions on time and as scheduled in all future years. Taking in to account historical returns of all the Public Employees Retirement Funds' asset classes which includes the agent plan and two cost-sharing plans for PERF A, B, and C funds), expected compound (geometric) returns were calculated over the short-term (first 10 years) and the long-term (11 - 60 years) using a building-block approach. Using the expected nominal returns for both short-term and long-term, the present value of benefits was calculated for each PERF fund. The expected rate of return was set by calculating the single equivalent expected return that arrived at the same present value of benefits for cash flows as the one calculated using both short-term and long-term returns. The expected rate of return was then set equivalent to the single equivalent rate calculated above and rounded down to the nearest one quarter of one percent.

The table below reflects long-term expected real rate of return by asset class. The rate of return was calculated using the capital market assumptions applied to determine the discount rate and asset allocation. These geometric rates of return are net of administrative expenses.

	New		
	Strategic	Real Return	Real Return
Asset Class	Allocation (a)	Years 1-10 <sup>(b)</sup>	Years 11+ <sup>(c)</sup>
Global Equity	50.00%	4.80%	5.98%
Fixed Income	28.00%	1.00%	2.62%
Inflation Assets	0.00%	0.77%	1.81%
Private Equity	8.00%	6.30%	7.23%
Real Estate	13.00%	3.75%	4.93%
Liquidity	1.00%	0.00%	-0.92%

- (a) In the basic financial statements, fixed income is included in global debt securities; liquidity is included in short-term investments; inflation assets are included in both global equity securities and global debt securities
- (b) Expected Inflation of 2.00% was used for this period
- (c) Expected Inflation of 2.92% was used for this period

Notes to Financial Statements June 30, 2022

#### **NOTE 11 – PENSION PLAN (continued)**

# Sensitivity of the District's Proportionate Share of the Net Pension Liability to Changes in the Discount Rate

The following presents the District's proportionate share of the net pension liability calculated using the discount rate of 7.15 percent, as well as what the District's proportionate share of the net pension liability would be if it were calculated using a discount rate that is one percentage point lower (6.15%) or one percentage point higher (8.15%) than the current rate:

1% Decrease 6.15%
Net Pension Liability \$ 190,927

Current Discount Rate 7.15% Net Pension Liability \$ 77,845

1% Increase 8.15%
Net Pension Liability \$ (15,638)

During Fiscal Year 2017-18, as a result of Governmental Accounting Standards Board Statement (GASB) No. 75, Accounting and Financial Reporting for Postemployment Benefit Plans Other than Pensions (GASB 75), CalPERS reported its proportionate share of activity related to postemployment benefits for participation in the State of California's agent OPEB plan. Accordingly, CalPERS recorded a one-time expense as a result of the adoption of GASB 75.

Additionally, CalPERS employees participate in various State of California agent pension plans and during Fiscal Year 2017-18, CalPERS recorded a correction to previously reported financial statements to properly reflect its proportionate share of activity related to pensions in accordance with GASB Statement No. 68, Accounting and Financial Reporting for Pensions (GASB 68).

#### **Pension Plan Fiduciary Net Position**

Detailed information about the Plan's fiduciary net positions is available in the separately issued CalPERS financial report. The District did not report a payable outstanding for contributions to the pension plan required for the year ended June 30, 2022.

#### **Subsequent Events**

There were no subsequent events that would materially affect the results presented in this disclosure.

#### Amortization of Deferred Outflows and Deferred Inflows of Resources

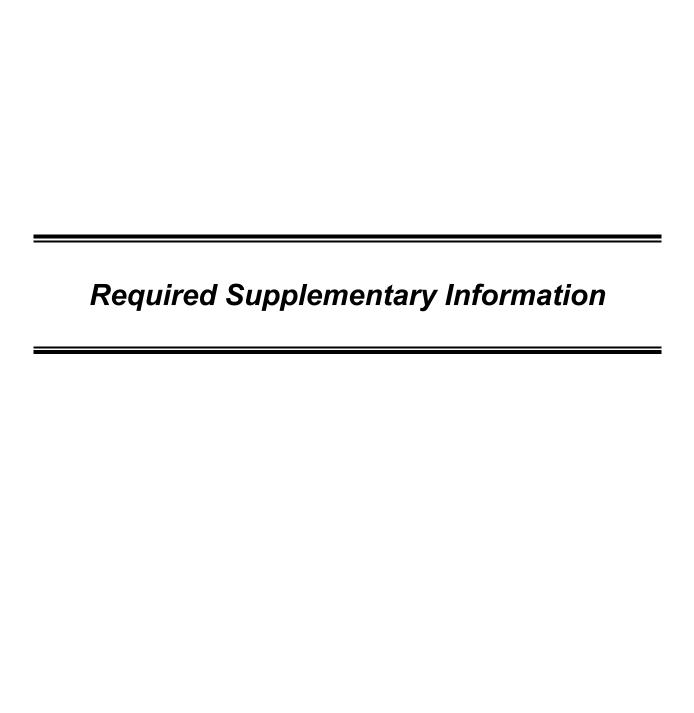
Under GASB 68, gains and losses related to changes in total pension liability and fiduciary net position are recognized in pension expense systematically over time. The first amortized amounts are recognized in pension expense for the year the gain or loss occurs. The remaining amounts are categorized as deferred outflows and deferred inflows of resources related to pensions and are to be recognized in future pension expense. The amortization period differs depending on the source of the gain or loss: Net differences between projected and actual earnings on pension plan investments (5 year straight-line amortization) and all other amounts (Straight-line amortization over the expected average remaining service lifetime (EARSL) of all members that are provided with benefits (active, inactive, and retired) as of the beginning of the measurement period).

Notes to Financial Statements June 30, 2022

#### **NOTE 12 – SUBSEQUENT EVENTS**

Events subsequent to June 30, 2022, have been evaluated through March 30, 2023, the date at which the District's audited financial statements were available to be issued. Other than those listed below, no events requiring disclosure have occurred through this date.

On July 27, 2022, the District's governing board approved a resolution to close the County Pre-Need fund and transfer those funds and activity to the General Fund.



Budgetary Comparison Schedule – General Fund For the Fiscal Year Ended June 30, 2022

	Original Final Budget Budget		Final Budget	Actual		Variance Positive (Negative)		
REVENUES								
Property taxes	\$	151,050	\$	151,050	\$	157,573	\$	6,523
Charges for current services		453,000	•	453,000	•	263,255		(189,745)
Other revenues		, _		, -		571,000		571,000
Investment income		1,500		1,500		1,031		(469)
Total revenues		605,550		605,550		992,859		387,309
EXPENDITURES								
Current:								
Salaries and employee benefits	\$	345,700		345,700		304,357		41,343
Utilities		66,900		66,900		37,823		29,077
Services and supplies		178,860		178,860		142,664		36,196
Capital outlay		15,000		15,000		430,747		(415,747)
Total expenditures		606,460		606,460		915,591		(309,131)
Net change in fund balances		(910)		(910)		77,268		78,178
FUND BALANCE								
Balances, July 1, 2021		(320,338)		(320,338)		(320,338)		
Balances, June 30, 2022	\$	(321,248)	\$	(321,248)	\$	(243,070)		
, -, -	÷	, , ,	÷	, , -,	÷	, , , , , , ,		

Schedule of the District's Proportionate Share of the Net Pension Liability For the Fiscal Year Ended June 30, 2022

	2022	2021	2020	2019	2018	2017	2016
Proportion of the Net Pension Liability	0.000041	0.000042	0.000041	0.000048	0.000055	0.000063	0.000076
Proportionate Share of the Net Pension Liability	77,845	178,015	162,204	180,258	216,844	218,982	209,718
Covered Payroll	190,687	178,239	171,486	46,334	89,492	74,093	66,195
Proportionate Share of the Net Pension Liability as a Percentage of Covered Payroll	40.82%	99.87%	94.59%	389.04%	242.31%	295.55%	316.82%
Plan Fiduciary Net Position as a Percentage of the Total Pension Liability	90.91%	78.07%	78.83%	75.75%	69.85%	67.64%	71.74%

# Schedule of District's Pension Contributions For the Fiscal Year Ended June 30, 2022

2022	2021	2020	2019	2018	2017	2016
0.000041	0.000042	0.000041	0.000048	0.000055	0.000063	0.000076
77,845	178,015	162,204	180,258	216,844	218,982	209,718
190,687	178,239	171,486	46,334	89,492	74,093	66,195
40.82%	99.87%	94.59%	389.04%	242.31%	295.55%	316.82%
90 91%	78 07%	78 83%	75 75%	69.85%	67 64%	71.74%
	0.000041 77,845 190,687	0.000041     0.000042       77,845     178,015       190,687     178,239       40.82%     99.87%	0.000041         0.000042         0.000041           77,845         178,015         162,204           190,687         178,239         171,486           40.82%         99.87%         94.59%	0.000041         0.000042         0.000041         0.000048           77,845         178,015         162,204         180,258           190,687         178,239         171,486         46,334           40.82%         99.87%         94.59%         389.04%	0.000041         0.000042         0.000041         0.000048         0.000055           77,845         178,015         162,204         180,258         216,844           190,687         178,239         171,486         46,334         89,492           40.82%         99.87%         94.59%         389.04%         242.31%	0.000041         0.000042         0.000041         0.000048         0.000055         0.000063           77,845         178,015         162,204         180,258         216,844         218,982           190,687         178,239         171,486         46,334         89,492         74,093           40.82%         99.87%         94.59%         389.04%         242.31%         295.55%

Notes to the Required Supplementary Information For the Fiscal Year Ended June 30, 2022

#### **NOTES TO SCHEDULE**

#### **Budgetary Comparison Schedule**

This schedule is required by GASB Statement No. 34 as required supplementary information (RSI) for the General Fund and for each major special revenue fund that has a legally adopted annual budget. The budgetary comparison schedule presents both (a) the original and (b) the final appropriated budgets for the reporting period as well as (c) actual inflows, outflows, and balances, stated on the District's budgetary basis. A separate column to report the variance between the final budget and actual amounts is also presented, although not required.

#### **Excess of Expenditures Over Appropriations**

At June 30, 2022, the District had excess of expenditures over appropriations in individual major funds presented in the Budgetary Comparison Schedule were incurred for capital outlay.


#### Schedule of the District's Proportionate Share of the Net Pension Liability

This schedule presents information on the District's proportionate share of the net pension liability (NPL), and the plans' fiduciary net position. In the future, as data become available, ten years of information will be presented.

- > Change in Benefit Terms: There were no changes in benefit terms since the previous valuation.
- > Changes in Assumptions: There were no changes in economic assumption for the plan from previous valuation.

#### **Schedule of District Contributions**

This schedule presents information on the District's required contribution, the amounts actually contributed, and any excess or deficiency related to the required contribution. In the future, as data become available, ten years of information will be presented.





A: PO Box 891724 | Temecula, CA 92589 E: kevin@breinakcpa.com

# INDEPENDENT AUDITORS' REPORT ON INTERNAL CONTROL OVER FINANCIAL REPORTING AND ON COMPLIANCE AND OTHER MATTERS BASED ON AN AUDIT OF FINANCIAL STATEMENTS PERFORMED IN ACCORDANCE WITH GOVERNMENT AUDITING STANDARDS

To the Board of Trustees Barstow Cemetery District

We have audited, in accordance with the auditing standards generally accepted in the United States of America and the standards applicable to financial audits contained in *Government Auditing Standards* issued by the Comptroller General of the United States, the financial statements of the governmental activities, each major fund, and the aggregate remaining fund information of Barstow Cemetery District as of and for the fiscal year ended June 30, 2022, and the related notes to the financial statements, which collectively comprise Barstow Cemetery District's basic financial statements, and have issued our report thereon dated March 30, 2023.

#### **Internal Control Over Financial Reporting**

In planning and performing our audit of the financial statements, we considered Barstow Cemetery District's internal control over financial reporting (internal control) to determine the audit procedures that are appropriate in the circumstances for the purpose of expressing our opinions on the financial statements, but not for the purpose of expressing an opinion on the effectiveness of the Barstow Cemetery District's internal control. Accordingly, we do not express an opinion on the effectiveness of the Barstow Cemetery District's internal control.

A deficiency in internal control exists when the design or operation of a control does not allow management or employees, in the normal course of performing their assigned functions, to prevent, or detect and correct misstatements on a timely basis. A material weakness is a deficiency, or a combination of deficiencies, in internal control such that there is a reasonable possibility that a material misstatement of the District's financial statements will not be prevented, or detected and corrected on a timely basis. A significant deficiency is a deficiency, or a combination of deficiencies, in internal control that is less severe than a material weakness, yet important enough to merit attention by those charged with governance.

Our consideration of internal control was for the limited purpose described in the first paragraph of this section and was not designed to identify all deficiencies in internal control that might be material weaknesses or significant deficiencies and therefore, material weaknesses or significant deficiencies may exist that have not been identified. We did identify certain deficiencies in internal controls, described in the accompanying schedule of findings and recommendations as Findings 2022-001 and 2022-002 that we consider to be material weaknesses.

#### **Compliance and Other Matters**

As part of obtaining reasonable assurance about whether Barstow Cemetery District's financial statements are free of material misstatement, we performed tests of its compliance with certain provisions of laws, regulations, contracts, and grant agreements, noncompliance with which could have a direct and material effect on the determination of financial statement amounts. However, providing an opinion on compliance with those provisions was not an objective of our audit, and accordingly, we do not express such an opinion. The results of our tests disclosed no instances of noncompliance or other matters that are required to be reported under *Government Auditing Standards*.

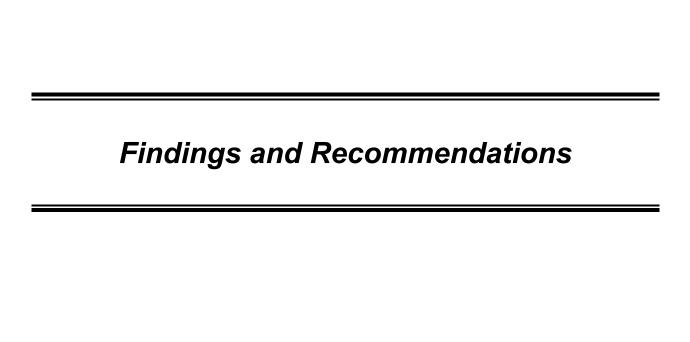
#### **District's Response to Findings**

Barstow Cemetery District's response to the findings identified in our audit are described in the accompanying schedule of findings and recommendations. Barstow Cemetery District's responses were not subjected to the auditing procedures applied to the audit of financial statements and, accordingly, we express no opinion on it.

#### **Purpose of this Report**

The purpose of this report is solely to describe the scope of our testing of internal control and compliance and the results of that testing, and not to provide an opinion on the effectiveness of the District's internal control or on compliance. This report is an integral part of an audit performed in accordance with *Government Auditing Standards* in considering the District's internal control and compliance. Accordingly, this communication is not suitable for any other purpose.

March 30, 2023



Schedule of Audit Findings and Recommendations For the Fiscal Year Ended June 30, 2022

#### FINANCIAL STATEMENT FINDINGS

This section identifies the significant deficiencies, material weaknesses, and instances of noncompliance related to the financial statements that are required to be reported in accordance with *Government Auditing Standards*.

#### Finding 2022-001: Fiscal Instability

**Findings:** At June 30, 2022, the District's General Fund owed \$83,116 to the Endowment Fund and \$321,039 to the Pre-Need Fund. The District's General Fund has \$174,800 in assets, while liabilities total \$417,870 at June 30, 2022. Continued cash borrowing threatens the District's financial stability.

**Recommendation:** We recommend the District create a plan that enables the General Fund to achieve and maintain a positive ending fund balance. Those actions will likely include a combination of reductions in expenditures/deficits and increases in revenues/surpluses. Additionally, the District should seek opinions from the County and its attorney whether it is allowable to close the District's Pre-Need Fund and account for all non-Endowment related activities within its General Fund. This would result the elimination of the interfund payable between the Pre-Need Fund and General Fund of \$321,039.

#### Views of Responsible Officials:

We concur with the audit finding. The District's governing board approved a resolution at its July 27, 2022 board meeting to close the Pre-Need Fund. Closing the Pre-Need Fund will eliminate the interfund liability in the amount of \$321,039 in the subsequent fiscal years audit report.

#### Finding 2022-002: Policies and Procedures

**Findings:** Our audit procedures involve obtaining and evaluating various policies and procedures which comprises the District's internal controls. During our audit, we noted the District needs to establish formal policies in applicable accounting areas such as payroll, disbursements, credit cards, receipting, capitalization threshold, fund balances, interfund borrowing, etc. Although the District may have some informal policies in these areas, we believe the district could benefit from a more formal and comprehensive policy and procedures manual, approved by the governing board. They would provide detailed guidance to employees, especially given the small size of the District. This will help to ensure consistency in these areas if there is staff turnover and provide for equal application.

Communication is an essential component of a comprehensive framework of internal controls. One method of communication that is particularly effective for controls over accounting and financial reporting is the formal documentation of policies and procedures. A well-designed and properly maintained system of documenting policies and procedures enhances both accountability and consistency.

#### Accounting Policies and Procedures:

The documentation of accounting policies and procedures should be evaluated and updated periodically, as necessary. It should be readily accessible to all applicable employees. An accounting policies and procedures manual should indicate which employees are to perform which procedures. Areas such as payroll, purchasing, disbursements, credit cards, cash receipting, capitalization threshold, records retention, fund balances, internal borrowing, etc. should be included.

Schedule of Audit Findings and Recommendations For the Fiscal Year Ended June 30, 2022

#### Finding 2022-002: Policies and Procedures (continued)

#### Capital Assets:

A board approved capitalization policy should be approved that outlines capitalization thresholds for various asset types. Additionally, the policy should specify how often an inventory of assets should be completed.

#### Accounts Payable/Purchasing:

The District does not require all vendors to submit their W9 information prior to issuing payments. The District should determine which vendors are required to have 1099s prepared. 1099's should be prepared and the information remitted to the vendor, IRS and FTB be the prescribed timelines. Additionally, the District does not have established policies and procedures related to the districts use of credit cards for payment. These procedures should identify what is considered an appropriate use, dollar thresholds, what items are allowable, etc.

#### Endowment/Pre-Need Sales:

The District did not perform monthly reconciliations of its sales nor did the District make its deposits and transfer required amounts to the appropriate funds for endowment or pre-need. All pre-need contracts should be tracked through QuickBooks which will replace the excel spreadsheet that is currently in use. Tracking pre-need contracts through QuickBooks should reduce the amount of time and effort involved in preparing the monthly invoices and allow for reports to be run to determine outstanding balances and see payment details without the chance of overwriting data. Endowment funds are restricted in nature and should be promptly transferred so that they can be invested and accumulate interest.

The District needs to enter sales information into QuickBooks when it is completing a sales transaction. On a monthly basis the sales information should be reconciled against the district cemetery management system and the appropriate amounts transferred to the Endowment and Pre-Need funds. Pre-Need contracts need to be entered into QuickBooks so that they can be adequately tracked and increase the efficiency of the monthly invoicing process. Increased efficiency will reduce the amount of time and effort required for tracking pre-need contracts.

#### Month-End/Fiscal Year Closing:

At the conclusion of each month the district should have set procedures that close out the financial entries for the month, including recognizing the activity that occurred within its funds held within the county treasury.

- Local bank account, credits cards and cash receipting should be reconciled and review by the District Manager and/or board of trustees.
- Bank reconciliations were not completed in a timely fashion, nor were they reviewed by management.
   Monthly account reconciliations should be completed within two weeks of the close of the month and the District manager should review and document their approval.
- Funds that are collected for specific purposes such as pre-need and endowment need to be transferred
  out of the districts local bank account into either an authorized investment account or the county
  treasury monthly.

At the conclusion of the fiscal year, the district must update its fund financial accounting records on a modified accrual basis and it's government-wide financial accounting records on a full-accrual basis.

- Update records for capital assets, pension liabilities, compensated absences, investment gains/losses, etc.
- The district did not have the underlying accounting record prepared for audit until well after the fiscal year had closed.
- The district should create a calendar that outlines the entirety of the year with all applicable fiscal deadlines identified.

Schedule of Audit Findings and Recommendations For the Fiscal Year Ended June 30, 2022

#### Finding 2022-002: Policies and Procedures (continued)

The District does not utilize a calendar to assist in their financial closing process. The 2021-22
accounting records were not completed timely with additional entries required in March 2023 to
reconcile certain accounts. Not adequately keeping the accounting records throughout the year can
result in missed entries and increase the opportunity for mistakes or manipulation to occur undetected.

All of the areas outlined above require the formal documentation of policies and procedures which will delineate the authority and responsibility of all employees. Procedures should be described as they are intended to be performed, rather than in some idealized form. The documentation of accounting policies and procedures should explain the design and purpose of control related procedures to increase employee understanding.

**Recommendation:** We recommend the District develop and establish formal policies and procedures as discussed above. The policies and procedures should be developed by appropriate personnel and approved by the governing board. The District should consider GFOA's recommended practices and other resources during the process.

The District should develop formal accounting policies, procedures manuals and prepare a schedule of routine accounting tasks that need to be performed each month, quarter and at the close of the fiscal and calendar years, as applicable.

- The schedule should include a detailed description of the required analysis and adjustments, along with due dates for the various procedures.
- Schedule should include provisions for signoffs, indicating when the applicable procedures were performed and reviewed as necessary.
- Prioritize making the required transfers to the Endowment and Pre-Need funds on a monthly basis.

#### **Views of Responsible Officials:**

We concur with the audit finding. The District will ensure that QuickBooks Online (QBO) is used to account for all transactions and complete its monthly, quarterly and annual reconciliations in a timely manner. The District will monitor and complete its endowment principal transfers on a monthly basis beginning in the 2023-24 fiscal year.